










Non-contact position encoders guide

Why choose Renishaw?





Easy installation



Research and development

As an industry-leading innovator, Renishaw re-invests each year between 14% and 18% of turnover into engineering, research and development. The results are ground-breaking new solutions for our customers that demonstrate our commitment to creating unique technologies – pushing encoder performance to new levels.



Follow 'Renishaw Position Encoders'

















FORTiS[™] enclosed linear encoders

Next generation enclosed linear absolute encoders for use in harsh environments.

FORTIS™ enclosed absolute encoder systems

The FORTiS encoder series is a next generation enclosed linear absolute encoder for use in harsh environments such as machine tools. Application of Renishaw's proven absolute encoder technology within an exceptionally robust enclosed design, delivers high-performance and significant benefits over conventional systems. The technology is available in two sections; FORTiS-S™ standard 37 mm and FORTiS-N™ narrow 18 mm, with FORTiS-N ideally suited to applications in more confined spaces.

Technical specifications

Serial interfaces	BiSS® C, BiSS® Safety, FANUC, Mitsubishi, Panasonic, Siemens DRIVE-CLiQ®, Yaskawa		
Measuring lengths FORTiS-N	70 mm to 2040 mm		
Measuring lengths FORTiS-S	140 mm to 3040 mm		
Resolutions	0.5 nm, 1 nm, 1.25 nm, 10 nm, 12.5 nm, 25 nm, 50 nm		
Maximum speed	4 m/s		
Accuracy grades	Standard: ±5 μm, High: ±3 μm		
Other variants	Functional Safety (FS)		
Compatible with	Advanced Diagnostic Tool ADTa-100 ▶		

^{*}See datasheet for relevant accuracy grade and serial interface



apply innovation™





Industry-proven position measurement



Non-contact



Superior sealing



Class leading vibration resistance



Easy installation

Discover more



Open optical encoders


Optical encoders provide robust and high-performance linear, rotary and partial arc position measurement using a finely graduated scale and a compact optoelectronic readhead that converts motion relative to the scale into position data.

- Incremental and absolute position measurement available
- Non-contact design zero hysteresis and no mechanical wear
- Robust optical design high immunity to dirt, dust and scratches without compromising signal integrity

Customised encoder readheads and scales can be developed by Renishaw's experienced 'Specials' design team. Please contact your local Renishaw distributor if you have an unusual or specific application, as standard products can often be adapted to provide a custom solution to meet your exact requirements.

8

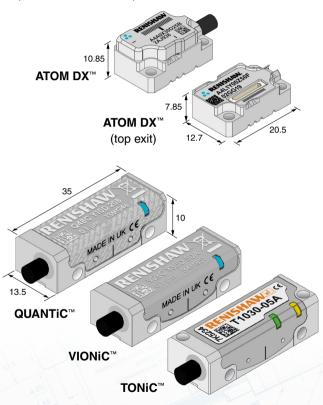




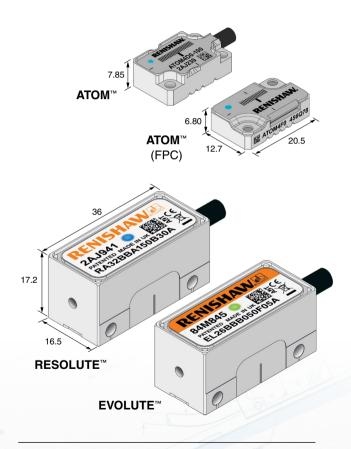


Readhead dimensions

(all dimensions in mm)







RESOLUTE[™] true-absolute encoder systems

The RESOLUTE true-absolute optical encoder system has excellent dirt immunity, and an impressive specification that delivers fine resolution position measurement at exceptional high speeds. Compatible with the Advanced Diagnostic Tool ADTa-100 and ADT View software for installation optimisation or in-field diagnostics.

recrifical specifications				
Readhead size	36 mm × 16.5 mm × 17.2 mm			
Serial interfaces	BiSS® C, BiSS® Safety, FANUC, Mitsubishi, Panasonic, Siemens DRIVE-CLiQ®, Yaskawa			
Linear resolutions	To 1 nm			
Linear speed	Up to 100 m/s			
Sub-Divisional Error (SDE)	Typically < ±40 nm			
Linear accuracy	To ±1 μm/m			
Rotary accuracy	To ±1 arc second			
Other variants	Ultra-High Vacuum (UHV), Extended Temperature Range (ETR), Functional			

Safety (FS) and side cable outlet

Advanced Diagnostic Tool ADTa-100 ▶

Compatible with

Technical enecifications





High accuracy





Scale options (see pages 30–37 for more information)



Stainless steel tape, ZeroMet™ spar, stainless steel spar, narrow stainless steel tape



Stainless steel ring, ultra-high accuracy stainless steel ring



Narrow stainless steel tape

Discover more



EVOLUTE[™] true-absolute encoder systems

With a 50 μ m scale period, the EVOLUTE true-absolute non-contact optical encoder provides generous installation tolerances and enhanced dirt immunity for applications that demand high operational integrity combined with fast and easy installation. Compatible with the Advanced Diagnostic Tool ADTa-100 and ADT View software for installation optimisation or in-field fault finding.

Techni	cal	sn	ecit	iicai	ions
1001111	Out	· ΟΡ	0011	- Cu	

Readhead size	36 mm × 16.5 mm × 17.2 mm
Serial interfaces	BiSS® C, FANUC, Mitsubishi, Panasonic, Siemens DRIVE-CLiQ, Yaskawa
Linear resolutions	To 50 nm
Linear speed	Up to 100 m/s
Sub-Divisional Error (SDE)	Typically < ±150 nm
Linear accuracy	To ±10 μm/m
Scale pitch	50 μm
Other variants	Side cable outlet
Compatible with	Advanced Diagnostic Tool ADTa-100 ▶





Easy installation



Low Sub-Divisional Error



Scale options (see pages 30-37 for more information)



Stainless steel tape

Discover more



VIONiC[™] digital high performance incremental encoder systems





Ultra-low Sub-Divisional Error

The VIONiC encoder series is Renishaw's highest performing incremental optical encoder, with a direct digital output. It provides superior metrology with ultralow Sub-Divisional Error (SDE), high operating speeds and excellent reliability. Compatible with the Advanced Diagnostic Tool ADTi-100 for real time encoder data feedback during installation or for in-field diagnostics.



Technical specifications

Readhead size	35 mm × 13.5 mm × 10 mm	
Outputs	Digital	
Linear resolutions	To 2.5 nm	
Linear speed	Up to 12 m/s	
Rotary (angular) speed	Up to 4400 rpm	
Sub-Divisional Error (SDE)	Typically < ±15 nm	
Scale pitch	20 μm	
Linear accuracy	To ±1 μm/m	
Rotary accuracy	To ±1 arc second	
Compatible with	Advanced Diagnostic Tool ADTi-100 ▶	

Scale options (see pages 30–37 for more information)



Stainless steel tape, ZeroMet™ spar, stainless steel spar, narrow stainless steel tape



Stainless steel ring, ultra-high accuracy stainless steel ring



Narrow stainless steel tape

Discover more



QUANTIC™ easy to install incremental encoder systems



The QUANTiC encoder series integrates proven filtering optics and interpolation technology into a supercompact, analogue or digital incremental open optical encoder, with wide installation tolerances and built-in calibration functions. Compatible with the Advanced Diagnostic Tool ADTi-100 and ADT View software for installation optimisation or in-field fault finding.



Technical specifications

Readhead size	35 mm × 13.5 mm × 10 mm
Outputs	Analogue or digital
Linear resolutions	To 50 nm
Linear speed	Up to 24 m/s
Rotary (angular) speed	Up to 8815 rpm
Sub-Divisional Error (SDE)	Typically < ±80 nm (with digital variant)
Scale pitch	40 μm
Linear accuracy	To ±5 μm/m
Rotary accuracy	To ±2 arc seconds
Compatible with	Advanced Diagnostic Tool ADTi-100 ▶

Scale options (see pages 30–37 for more information)



Stainless steel tape, narrow stainless steel tape



Stainless steel ring



Narrow stainless steel tape

Discover more



TONiC™ ultra-fine resolution incremental encoder systems





Fine resolutions down to 1 nm

The TONiC series is a compact, non-contact incremental encoder system offering exceptional metrology in a wide range of linear, rotary and partial arc applications.



Technical specifications

Readhead size	35 mm × 13.5 mm × 10 mm
Outputs	Analogue or digital (with interface)
Linear resolutions	To 1 nm
Linear speed	Up to 10 m/s
Rotary (angular) speed	Up to 3700 rpm
Sub-Divisional Error (SDE)	Typically ±30 nm
Scale pitch	20 μm
Linear accuracy	To ±1 μm/m
Rotary accuracy	To ±1 arc second
Other variants	Functional Safety (FS) and Ultra-High Vacuum (UHV)
Compatible with	TONiC diagnostic tool ▶

Scale options (see pages 30–37 for more information)



Stainless steel tape, ZeroMet™ spar, stainless steel spar, narrow stainless steel tape



Ultra-high accuracy stainless steel ring, stainless steel ring



Narrow stainless steel tape

Discover more



ATOM™ miniature incremental encoder systems

The ATOM miniature optical incremental linear and rotary encoder system offers innovative design combining miniaturisation with leading-edge signal stability, dirt immunity and reliability.

Technical speci	fications		
Readhead size (mm)	$20.5 \times 12.7 \times 7.85$ (40 μ m cabled variant) $20.5 \times 12.7 \times 8.35$ (20 μ m cabled variant) $20.5 \times 12.7 \times 6.80$ (40 μ m FPC variant) $20.5 \times 12.7 \times 7.30$ (20 μ m FPC variant)		
Outputs	Analogue or digital (with interface)		
Linear resolutions	To 1 nm		
Linear speed	Up to 20 m/s		
Rotary (angular) speed	Up to 29 300 rpm		
Sub-Divisional Error (SDE)	Typically < ±120 nm for 40 μm version Typically < ±75 nm for 20 μm version		
Scale pitch	20 μm and 40 μm		
Linear accuracy	To ±5 μm/m		
Compatible with	ATOM diagnostic tool ▶		





Scale options (see pages 30–37 for more information)



Stainless steel tape, glass spar





Glass disc Narrow stainless steel tape

Discover



ATOM DX™ digital miniature incremental encoder systems

The ATOM DX digital encoder is Renishaw's smallest incremental optical encoder with digital output direct from the readhead, providing positional feedback, onboard interpolation and filtering optics all in a miniature package. Compatible with the Advanced Diagnostic Tool ADTi-100 and ADT View software for installation optimisation or in-field fault finding.





Technical specifications

Readhead size (mm)	$20.5 \times 12.7 \times 10.85$ (40 μ m cabled variant) $20.5 \times 12.7 \times 11.35$ (20 μ m cabled variant) $20.5 \times 12.7 \times 7.85$ (40 μ m top exit variant) $20.5 \times 12.7 \times 8.35$ (20 μ m top exit variant)	
Outputs	Digital	
Linear resolutions	To 2.5 nm	
Linear speed	Up to 20 m/s	
Rotary (angular) speed	Up to 29 300 rpm (RCDM) Up to 12 100 rpm (CENTRUM)	
Sub-Divisional Error (SDE)	Typically $< \pm 120$ nm for 40 μ m version Typically $< \pm 75$ nm for 20 μ m version	
Scale pitch	20 μm and 40 μm	
Linear accuracy	To ±5 μm/m	
Compatible with	Advanced Diagnostic Tool ADTi-100 ▶	

Scale options (see pages 30-37 for more information)



Stainless steel tape, glass spar




Glass and stainless steel disc



Narrow stainless steel tape

Discover more



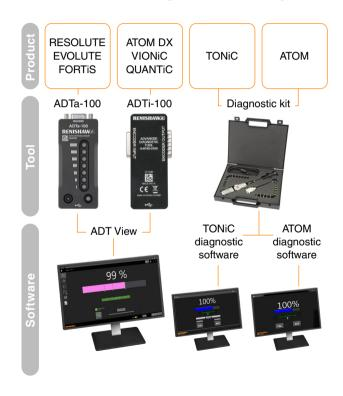


Encoder diagnostic tools

Diagnostic tools are used to aid the installation of both incremental and absolute readheads as well as providing a suite of tools to allow engineers to track down system faults.



The encoder diagnostic family



ADT View software for use with diagnostics tools



Compatible with a range of incremental and absolute encoders



Simple to use



N.B. Screenshots have been taken from ADT View 3.9





Screenshot and data export to assist with machine documentation



Ideal for more challenging installations



Discover more



Encoder scales

Renishaw supplies both linear and rotary (angle) encoder scales, manufactured using robust processes certified to ISO 9001:2015. These encoder scales are the foundation. of excellent encoder performance. A wide range of scale types, including rugged scale, high-accuracy scale and low expansion scale, provide the customer with options for every type of application. Scale mounting is either by mechanical means or self-adhesive backing tape.

A-9400-1030



	Linear	scales	
	_ ou.	004.00	

RTL stainless steel tape scale

Scale	Readhead	Pitch	Accuracy	Supplied length
	ATOM ATOM DX	20 μm	±5 μm/m	Up to 10 m
RTLF-S		40 μm	±5 μm/m ±15 μm/m	
RTLC-S	VIONIC TONIC	20 μm	±5 μm/m	Up to 10 m (> 10 m on request)
	QUANTIC	40 μm	±5 μm/m ±15 μm/m	
RTLA-S	RESOLUTE	30 µm	±5 μm/m	Up to 21 m
	EVOLUTE	50 μm	±10 μm/m	Up to 10.02 m

RTL scale is a robust 8 mm wide stainless steel tape scale. When mounted with a self-adhesive backing tape, it displays a defined coefficient of thermal expansion that is independent of the mounting substrate.

Mounting: Self-adhesive backing tape

Material: Stainless steel **CTE:** 10.1 ±0.2 μm/m/°C

Discover more



RTL FASTRACK™ stainless steel tape scale

Scale	Readhead	Pitch	Accuracy	Supplied length
RTLC	VIONIC TONIC	20 μm	±5 μm/m	Up to 10 m
	QUANTIC	40 μm	±5 μm/m ±15 μm/m	(> 10 m on request)
RTLA	RESOLUTE	30 μm	±5 μm/m	Up to 21 m
RILA	EVOLUTE	50 μm	±10 μm/m	Up to 10.02 m

FASTRACK is a market proven track-mounting system. If damaged, the scale can be pulled out of the guide rails and quickly replaced, thus reducing machine downtime.

Mounting: FASTRACK track system

Material: Stainless steel CTE: 10.1 ±0.2 μm/m/°C

RCL glass spar scale

Scale	Readhead	Pitch	Accuracy	Supplied length
	ATOM	20 μm	±3 μm	Up to 130 mm
	ATOM DX	40 μm		

RCLC is a short-length glass spar scale for the ATOM™ and ATOM DX™ encoder series.

Mounting: Self-adhesive backing tape

Material: Soda lime glass CTE: ~ 8 μm/m/°C



REL ZeroMet[™] spar scale

Scale	Readhead	Pitch	Accuracy	Supplied length
RELM/ RELE	VIONIC TONIC	20 μm	±1 μm up to 1 m	Up to 1.5 m
RELA	RESOLUTE	30 μm	then ±1 µm/m	Op 10 1.0 III

REL high-accuracy spar scales are manufactured from ZeroMet, a metrologically stable low-expansion nickel-iron alloy.

Mounting: Self-adhesive backing tape or clip and clamp mounting

Material: ZeroMet low expansion nickel-iron alloy

CTE: $0.75 \pm 0.35 \,\mu\text{m/m/°C}$

RSL stainless steel spar scale

Scale	Readhead	Pitch	Accuracy	Supplied length
RSLM/ RSLE/ RSLC	VIONIC TONIC	20 μm	±1.5 µm up to 1 m ±2.25 µm up to 2 m ±3 µm up to 3 m ±4 µm up to 5 m	Up to 5 m
RSLA	RESOLUTE	30 µm		

RSL spar scales offer performance comparable with fine pitch glass scales yet are available in lengths up to 5 m.

Mounting: Self-adhesive backing tape or clip and clamp mounting

Material: Stainless steel CTE: 10.1 ±0.2 μm/m/°C

RKL narrow stainless steel tape scale

Scale	Readhead	Pitch	Accuracy	Supplied length
	ATOM	20 μm	±5 μm/m	Up to 10 m
RKLF-S	ATOM DX	40 μm	±5 μm/m ±15 μm/m	
RKLC-S	VIONIC TONIC	20 μm	±5 μm/m	Up to 20 m
	QUANTIC	40 μm	±5 μm/m ±15 μm/m	(> 20 m on request)
RKLA-S	RESOLUTE	30 μm	±5 μm/m	Up to 21 m

RKL scales are robust, 6 mm wide stainless steel tape scales with a thickness of 0.15 mm (including adhesive). This small cross-section allows the scale, when rigidly fixed to a machine axis, to become 'mastered' to the machine substrate, matching its thermal expansion coefficient and behaviour

Mounting: Self-adhesive backing tape

Material: Stainless steel

CTE: Matched to substrate material when scale ends

are fixed with end clamps







RKL narrow stainless steel tape scale

Scale	Readhead	Pitch	Minimum bend radius
RKLF-S	ATOM ATOM DX	40 μm	26 mm
RKLC-S	VIONIC TONIC	20 μm	30 mm
	QUANTIC	40 μm	26 mm
RKLA-S	RESOLUTE	30 μm	50 mm

The flexible RKL scale is suitable for partial arc measurement where the small cross-sectional area allows it to be wrapped around a drum, shaft or arc.



RCD glass disc scale

Scale	Readhead	Pitch	Diameter (mm)
RCDM	ATOM	20 μm	30 to 108
	ATOM DX	40 μm	17 to 108

RCDM is a one-piece glass disc featuring graduations marked directly onto its face and a single reference mark position. An optical alignment band can be used to minimise alignment errors and improve installed accuracy.

Mounting: Glue to mounting hub Material: Soda lime glass

CTE: $\sim 8 \mu m/m/^{\circ}C$

CENTRUM™ stainless steel disc scale

			Diameter (mm)
CSF40	ATOM DX	40 μm	24 to 120

CENTRUM CSF40 is a stainless steel encoder scale disc. It includes alignment flexures that automatically centre the scale when pushed onto a shaft, providing improved metrology performance.

Mounting: Bolted, clamped, glue to mounting hub

Material: Stainless steel CTE: $15.5 \pm 0.5 \mu m/m/^{\circ}C$



RES stainless steel ring scale

Scale	Readhead	Pitch	Diameter (mm)	
RESM	TONIC VIONIC	20 μm	52 to 550	
	QUANTIC	40 μm		
RESA	RESOLUTE	30 μm		

A rugged and versatile low profile stainless steel ring scale with large internal diameter for easy installation.

Mounting: Taper mount or interference fit

Material: Stainless steel CTE: 15.5 ±0.5 μm/m/°C

REX ultra-high accuracy stainless steel ring scale

Scale	Readhead	Pitch	Diameter (mm)
REXT/ REXM	TONIC VIONIC	20 μm	52 to 417
REXA	RESOLUTE	30 μm	

An ultra-high accuracy ring scale with thick cross-section for demanding applications.

Mounting: Flange mounted Material: Stainless steel

CTE: 15.5 ±0.5 µm/m/°C



A **RENISHAW** associate company

Rugged performance encoders. Over the last few decades RLS and Renishaw have worked closely with companies from a broad range of industries. Experience, knowledge and innovative ideas combine to enable RLS to offer custom product solutions for every application. From heavy machinery, advanced surgical and collaborative robots, aerospace and submarine applications to one of the largest solar power plants in the world, RLS encoders comply with even the toughest requirements.

All RLS magnetic encoders have CE approval, RoHS compliance, and are manufactured by RLS d.o.o. under strict quality controls that are certified to ISO 9001:2015.





Magnetic encoders

Magnetic encoders provide linear and rotary position measurement at a low cost, with high reliability and capable of operating in harsh environments.

- Incremental and absolute position measurement available
- · Non-contact design ensures no mechanical wear
- Robust magnetic position sensing technology provides excellent resistance to most forms of contamination



AksIM-2™ & AksIM-4™ off-axis rotary absolute magnetic encoders



The AksIM-2 & AksIM-4 series of RLS' non-contact high-performance rotary absolute encoders have been designed for integration into space-constrained applications. True-absolute functionality, high-speed operation and a large internal diameter ring scale make this encoder particularly well suited to robotic applications.



Readhead sizes (outer diameter)	AksIM-2: 29 mm, 38 mm, 54 mm, 59 mm, 74 mm, 90 mm AksIM-4: 125 mm, 163 mm	
Ring sizes (outer diameter)	AksIM-2: 22 mm, 29 mm, 39 mm, 49 mm, 53 mm, 64 mm, 80 mm, 95 mm AksIM-4: 115 mm, 150 mm	
Serial interfaces	BiSS® C, PWM, SPI, SSI, UART	
Resolution	From 16-bit to 20-bit*	
Maximum speed	10 000 rpm	
Current consumption	Typically 130 mA, max. 150 mA (without load on the outputs)	
Rideheight	0.05 mm to 0.35 mm	
Encoder accuracy	±0.05° / 180 arc seconds	
Final system accuracy	Typically ±0.025° / 90 arc seconds (after encoder self-calibration)	
Temperature range	-40 °C to +105 °C (standard)	
Diagnostics	Built-in self-monitoring	
Status indicator	Status bits, LED	

^{*} Multiturn counter option available





HiLin™ high-accuracy linear incremental encoders

The HiLin series of high accuracy magnetic encoders is a family of robust linear incremental systems suitable for a variety of demanding applications. The incremental encoder system consists of a compact sealed readhead and a separate magnetic scale. The readheads are available in high resolution and offer customer-selectable interpolation factors that allow much more freedom in designing advanced systems.

Technical specificati		
Readhead size 50 mm		× 20 mm × 18 mm
Outputs	Digital incremental	
Resolutions From 0.10 μm to 5 μm DPI: From 0.1016 μm to 5.08		· · ·
Speed 25.28 m/s with 1 μm resolution		n/s with 1 μm resolution
System accuracy	Up to ±5 μm/m	
Short range accuracy	Up to ±3 μm / 30 mm	

2 mm, 2.032 mm (DPI)

Pole length



Scale options



Discover more



Orbis[™] true-absolute rotary encoders



Magnet options

Various sizes of magnets for integration along the shaft.



The Orbis true-absolute through-hole rotary encoder is suitable for applications where a typical OnAxis™ encoder cannot be mounted at the end of the rotating shaft due to space constraints.

Magnets in holders (internal diameter)	From Ø6 mm to Ø20 mm	
Magnets (internal diameter)	Ø12 mm, Ø16 mm, Ø22 mm, Ø30 mm	
Serial interfaces	BiSS® C, PWM, SPI, SSI, UART	
Resolution	14-bit*	
Maximum speed	12 000 rpm	
Rideheight	4 mm ±1 mm (Ø12 and Ø30 mm magnet) 5.5 mm ±1 mm (Ø16 mm magnet) 6.5 mm ±1 mm (Ø22 mm magnet)	
Accuracy	±0.25° (BR10), ±0.3° (BR20), ±0.5° (BR30)	
Diagnostics	Built-in self-diagnostics	
Status indicator	Status bits, LED	

^{*} Battery powered multiturn counter option available. 16-bit multiturn counter option available.





OnAxis[™] commutation and incremental encoders

The RMC commutation and incremental encoder solutions are designed for use in motor feedback applications requiring both ABZ incremental and UVW commutation signals.

Magnet options

Magnets for integration onto shaft, or for direct recessing in non-ferrous shafts.

Discover more



	RMC22	RMC35	
Readhead size	Ø22 mm body	Ø35 mm body	
Outputs	Analogue sine/cosine, UVW commutation signals with up to 16 poles and incremental ABZ	to 16 poles and	
Resolutions	Up to 12-bit	Up to 13-bit	
Accuracy	±0.5°		
Speed (rpm)	Up to 30 000		
Temperature	From -40 °C to +105 °C		



LinACE™ absolute linear encoder

LinACE™ is an extremely robust absolute linear cylindrical encoder system designed to be integrated into the servomechanism as a transducer, providing accurate measurements with excellent resolution and repeatability.




more

Shaft diameter	6 mm, 8 mm or 12 mm	
Serial interfaces	Asynchronous serial, BiSS®C, PWM, SSI	
Resolutions	0.5 μm, 1 μm, 5 μm, 10 μm	
Maximum speed	5 m/s	
System accuracy	Up to ±5 μm	
Short range accuracy	Better than ±10 μm / 10 mm	
Pole length	2 mm	

LA11, LA12 and LF11

absolute linear encoders

LA11 and LA12 are absolute magnetic linear encoder systems designed for motion control applications as a position and velocity control loop feedback element. LF11 is a board-level absolute linear magnetic encoder system. The miniature design and low weight of the encoder system make it suitable for applications with limited space.







Discover more



Readhead size	LA11: 52 x 17 x 16 mm LA12: 52 x 19 x 16 mm LF11: 50 x 5 x 12 mm	
Serial interfaces	LA11: Incremental, Absolute, SSI, SPI, BiSS C LA12: Mitsubishi, Yaskawa and Fanuc LF11: BiSS C	
Resolutions	From 0.244 μm to 125 μm	
Speed	7 m/s at 0.977 μm resolution	
System accuracy	±20 μm/m	
Short range accuracy	Better than ±10 μm / 10 mm	
Pole length	2 mm	

OnAxis™ encoder modules



Magnet options

Magnets for integration onto shaft, or for direct recessing in non-ferrous shafts.



Rotary magnetic encoder modules consist of a magnet and a separate sensor board. A wide range of package configurations makes them ideal for integration into original equipment manufacturer (OEM) systems. RLS's range of magnetic encoders provides incremental and absolute output formats, including AB quadrature, analogue voltage, UVW commutation, and linear voltage.

Technical specifications

	RMB20	RMB28	RMB29	RMB
PCB size	Ø20 mm	28 mm	29 mm	Ø30 mm
PCB shape	Round Square S		Square	Round
Outputs	Absolute, incremental, analogue sine/cosine, commutation, linear voltage format			
Resolution	Up to 13-bit			
Accuracy	Up to ±0.5°			
Speed (rpm)	60 000 30 000			30 000
Temperature	From –40 °C to +125 °C			

Discover more



OnAxis[™] housed encoders

The OnAxis family of compact, high-speed encoders is designed for use in harsh environments. Available in different sizes and allowing various mounting options, these encoders provide reliable position feedback for OEMs.







Magnet options

Magnets for integration onto shaft, or for direct recessing in non-ferrous shafts.







	RM08	RM22 / RE22	
Size	Ø8 mm	Ø22 mm	
Outputs	Analogue sine / cosine, incremental, SSI and linear voltage formats	Analogue sine / cosine, incremental, absolute and linear voltage formats	
Resolutions	Up to 12-bit	Up to 13-bit	
Accuracy	±0.3°	RM22: ±0.5° RE22: ±0.3°	
Speed (rpm)	Up to 30 000		
Temperature	-40 °C to +85 °C		

	RM36 / RE36	RM44	
Size	Ø36 mm	Ø44 mm	
Outputs	Incremental, absolute and linear voltage / current formats	Same as RM22 / RE22	
Resolutions	Up to	13-bit	
Accuracy	RM36: ±0.5° RE36: ±0.3°	±0.5°	
Speed (rpm)	RM36: Up to 30 000 RE36: Up to 20 000	Up to 60 000	
Temperature	RM36: (-40 to +125) °C (IP64), (-40 to +85) °C (IP68), RE36: (-40 to +120) °C	-40 °C to +125 °C (IP64), -40 °C to +85 °C (IP68)	

LM robust incremental encoders

Engineered for harsh environments and extreme service, the solid-state LM range of encoders are highly resistant to shock, vibration and pressure. The robust magnetic scale or rings are also resistant to a range of chemicals commonly found in industry.





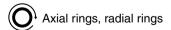
Technical specifications

	LM10	LM13	LM15
Readhead size (mm)	32 × 24 × 10	36 × 24 × 13	32 × 24 × 10
Outputs	Analogue or digital		
Application	Linear, rotary (axial or radial reading)		
Resolution	0.244 μm to 250 μm		0.61 μm to 625 μm
Speed	Up to 80 m/s		Up to 200 m/s
Pole length	2 mm		5 mm
Accuracy [*]	±10 μm (for lengths < 20 m) ±20 μm and ±40 μm		±100 μm
Accessories	E201 interface		

^{*} Accuracy grade for MS scales

Scale options








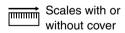


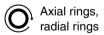
RoLin™ miniature encoder family

The RoLin miniature encoder family has been specifically designed for integration into high volume OEMs. High-speed operation, high reliability and fine resolutions combined with large installation tolerances to ensure that this sensor can be installed quickly and cost effectively.



Scale options











	RLC2HD		RLC2IC
Size (mm)	12.5 × 8 × 2		20 × 13.5 × 4
Application	Linear, rotary (axial or radial reading)		
Outputs	Incremental, no line driver		Incremental, RS422
Resolutions [†]	From 0.244 μm		
Speed [†]	Up to 80 m/s		
Pole length	2 mm		
Accuracy*	±40 μm/m		
Accessories	E201 / RLACC interfaces		

	RLM	RLB	
Size (mm)	12 × 8.5 × 5	14 × 8 × 2	
Application	Linear, rotary (axial or radial reading)		
Outputs	Incremental quadrature, TTL output signals A, B and index Z	Incremental, no line driver	
Resolutions [†]	From 0.244 μm		
Speed [†]	Up to 80 m/s		
Pole length	2 mm		
Accuracy*	±40 μm/m		
Accessories	E201 / RLACC interfaces		

^{*} Accuracy grade for MS scales. † For linear and corresponding CPR for rotary applications (depends on ring diameter)







Laser encoders

Laser encoders provide high resolution and low cyclic error (SDE) linear position measurement. They combine the measurement and positioning performance expected from a displacement interferometer, with the ease of installation and use associated with a traditional tape or glass scale based encoder.

RLE fibre optic laser encoders

The RLE system is a unique, advanced homodyne laser interferometer system specifically designed for position feedback applications. Each RLE system consists of an RLU laser unit and one or two RLD10 detector heads (differential, plane mirror or retroreflector), the model of which is dependent upon the requirements of the specific application.

	RLU10	RLU20
Fibre lengths	3 m or 6 m	3 m only
Number of axes	Single or dual	Single or dual
Laser source	Class 2 HeNe	Class 2 HeNe
Outputs	Analogue / digital quadrature	
Velocities	Up to 2 m/s	Up to 2 m/s
Laser frequency stability (1 minute)	< ±10 ppb	< ±1 ppb
Laser frequency stability (1 hour)	< ±50 ppb	< ±2 ppb
Laser frequency stability (8 hours)	< ±50 ppb	< ±20 ppb
Vacuum wavelength stability (1 minute)	±0.1 ppm	±0.1 ppm





Discover more




HS20 long range laser encoders

The Renishaw HS20 laser encoder system combines the ultimate accuracy of a laser interferometer with the robustness needed for machine tool applications. The HS20 laser head, in combination with an external linear optics kit, forms a non-contact interferometric laser encoder system for long axis, high-accuracy linear position feedback applications.

The HS20 laser system is suitable for use in harsh machine shop environments with ± 1.0 part per million (ppm or μ m/m) being achievable for axes lengths up to 60 m.

Compensated system accuracy	±1.0 ppm (μm/m)	
Range	0 m to 60 m	
Analogue output signal period	316 nm	
Digital quadrature output resolutions	79 nm, 158 nm, 316 nm and 633 nm	
Output update rates (MHz)	1, 2, 4, 8 and 16	
Maximum speed	Up to 2 m/s	





Discover more





Responsive service and support, wherever you are

Wherever you or your customers are, you can be sure that Renishaw will be there to provide the service and support you need through our global network of offices, backed up by our designers and technical experts in the UK.

Our subsidiary companies provide:

- · Sales and after-sales
- · Training and technical support
- · Spare parts and repair services

www.renishaw.com/encoders



+44 (0) 1453 524524



© Renishaw plc. All rights reserved. RENISHAW® and the probe symbol are registered trade marks of Renishaw plc. Renishaw product names, designations and the mark 'apply innovation' are trade marks of Renishaw plc or its subsidiaries. Other brand, product or company names are trade marks of their respective owners. Renishaw plc. Registered in England and Wales. Company no: 1106260. Registered office: New Mills, Wotton-under-Edge, Glos, Gl.12 &JR, UK.

WHILE CONSIDERABLE EFFORT WAS MADE TO VERIFY THE ACCURACY OF THIS DOCUMENT AT PUBLICATION, ALL WARRANTIES, CONDITIONS, REPRESENTATIONS AND LIABILITY, HOWSOEVER ARISING, ARE EXCLUDED TO THE EXTENT PERMITTED BY LAW.

Part no.: L-9517-9481-09-A